

National Survey of Student Engagement Executive Snapshot 2010

Hilbert College

Dear Colleague:

This document presents some key findings from your institution's participation in the 2010 National Survey of Student Engagement. We hope you can use this information to stimulate discussion on your campus about how to improve the undergraduate experience at Hilbert College.

Sincerely,

Alexander C. McCormick

Director, National Survey of Student Engagement

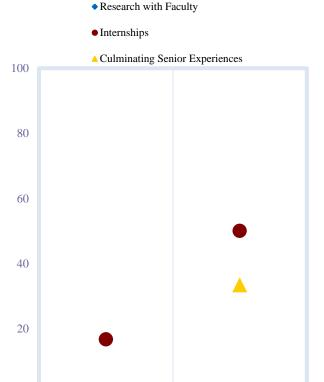
Student Engagement at the Department Level

NSSE and other assessment projects must be about more than simply gathering and reporting data. Campus leaders, faculty, and staff should examine and discuss what they mean, and determine an appropriate action plan. Yet aggregate, institution-wide results may have limited meaning for those closest to teaching and learning. In other words, a dean or department chair may not derive much diagnostic value from knowing the institution-wide benchmark score for student-faculty interaction, but when that information is known for a particular school or department, and it can be compared to other majors on campus, it may get more traction.

Participation in High-Impact Practices in Selected Fields at Hilbert College

NSSE's *Annual Results 2010* calls attention to distinctive patterns of engagement by major field of study. The adjacent figure compares seniors in up to four of your largest academic majors, charting participation in three *high-impact practices*: research with faculty, internships or field experiences, and culminating senior experiences. High-impact practices have positive effects on student learning, retention, and engagement. They typically demand considerable time and effort outside the classroom, require meaningful interaction with faculty and other students, encourage students to interact with diverse individuals and groups, and provide students with frequent and helpful feedback – thus setting up the potential for a life-changing experience.

Percent of Seniors Participating in High-Impact Practices for Selected Majors^b at Hilbert College



Criminal justice

Business admin (general)

Major Field Reports are Available

Major Field Reports which display NSSE results by eight categories of related majors – arts and humanities, biological sciences, business, education, engineering, other professions, physical sciences, and social sciences – offer another way to connect results to department level assessment and to improvements in teaching and learning. Your NSSE contact may download these reports from the Institution Interface.

a Kuh, G.D. (2008), High-impact educational practices: What they are, who has access to them, and why they matter. Washington, DC: Association of American Colleges and Universities.

^b Up to four of your institution's majors were selected based on the number of senior respondents, requiring at least five within each major. If at least two majors did not meet this criterion, results were displayed for the NSSE 2010 cohort. Differences between majors for a given activity may not be statistically significant.							

NSSE 2010 Question Comparisons

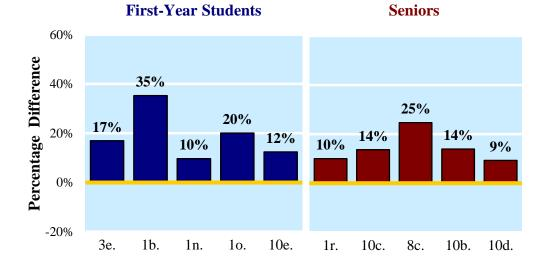
By examining individual NSSE questions, you can better understand what contributes to your institution's overall benchmark scores. This section features the five questions on which your first-year and senior students scored the highest and the five questions on which they scored the lowest, relative to students at the indicated comparison group (the group's members are listed in your *NSSE 2010 Selected Comparison Groups* report).

While we chose these questions to represent the largest differences (in percentage points), they may not be the most important to your institutional mission or current program or policy goals. We encourage you to review your NSSE *Institutional Report 2010* for additional results of particular interest to your campus.

Highest Performing Benchmark Items Relative to Edited Mid-east Priv				Comparison Groups		
Ques- tion	Bench- mark ¹	Percent of students who	Hilbert College	Edited Mid- east Priv	Carnegie Class	NSSE 2010
First-Y	ear Stud	ents				
3e.	LAC	Wrote more than 10 papers or reports of fewer than 5 pages	54%	37%	32%	31%
1b.	ACL	Made a class presentation ²	74%	39%	46%	35%
1n.	SFI	Discussed grades or assignments with an instructor ²	66%	56%	59%	53%
1o.	SFI	Talked about career plans with a faculty member or advisor ²	55%	35%	38%	33%
10e.	SCE	Said the institution provides substantial support for students' social needs ⁴	67%	54%	53%	51%
Senior	S					
1r.	LAC	Worked harder than you expected to meet an instructor's expectations ²	74%	64%	65%	62%
10c.	EEE	Said the institution substantially encourages contacts among diverse peers ⁴	65%	51%	53%	52%
8c.	SCE	Positively rated their relationships with admin. personnel and offices ³	85%	61%	63%	57%
10b.	SCE	Said the institution provides substantial support for academic success ⁴	92%	78%	76%	73%
10d.	SCE	Said the institution substantially helps students cope w/ non-acad. matters ⁴	44%	35%	35%	29%

The adjacent figure, based on the table above, displays the questions on which your students compare most favorably with those in your selected comparison group named:

Edited Mid-east Priv

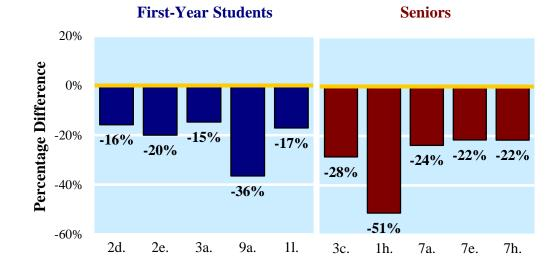




Lowest Performing Benchmark Items Relative to Edited Mid-east Priv			Comparison Groups			
Ques- tion	Bench- mark ¹	Percent of students who	Hilbert College	Edited Mid- east Priv	Carnegie Class	NSSE 2010
First-Y	ear Stud	ents				
2d.	LAC	Said courses emphasized making judgments about the value of information ⁴	57%	73%	71%	70%
2e.	LAC	Said courses emphasized applying theories or concepts to new situations ⁴	57%	77%	75%	75%
3a.	LAC	Read more than 10 assigned books or book-length packs of readings	29%	43%	36%	37%
9a.	LAC	Spent more than 10 hours/week preparing for class (studying, etc.)	26%	62%	57%	61%
11.	EEE	Used an electronic medium to discuss or complete an assignment ²	36%	53%	55%	54%
Senior	s					
3c.	LAC	Wrote at least one paper or report of 20 pages or more	28%	57%	52%	50%
1h.	ACL	Worked with classmates outside of class to prepare class assignments ²	11%	62%	60%	60%
7a.	EEE	Did a practicum, internship, field experience, clinical assignment	41%	65%	58%	50%
7e.	EEE	Completed foreign language coursework	22%	44%	33%	41%
7h.	EEE	Completed a culminating senior experience (capstone, thesis, comp. exam)	23%	44%	39%	33%

The adjacent figure, based on the table above, displays the questions on which your students compared least favorably with those in your selected comparison group named:

Edited Mid-east Priv



Notes

Respondent Characteristics

The adjacent table displays your number of respondents, response rate, and sampling error by class. Sampling error is an estimate of the margin by which the true percentage of your students may differ from the reported percentage on a given item (because not all of your students completed surveys).

	N	Resp. Rate	Sampling Error
First-Year Students	31	14%	+/-16.4%
Seniors	28	26%	+/-16%

¹ LAC=Level of Academic Challenge; ACL=Active and Collaborative Learning; SFI=Student-Faculty Interaction; EEE=Enriching Educational Experiences; SCE=Supportive Campus Environment

² Combination of students responding 'very often' or 'often'

³ Rated at least 5 on a 7-point scale

⁴ Combination of students responding 'very much' or 'quite a bit'

Benchmarks of Effective Educational Practice

To represent the multi-dimensional nature of student engagement, NSSE developed five indicators of effective educational practice. These "benchmarks" are created from clusters of NSSE questions that best represent these practices.

The table below summarizes key benchmark results for your institution and institutions in your selected comparison groups. The '+' symbol indicates that your institution's score is higher than the respective comparison group (p < .05), the '-' symbol indicates a score lower than the comparison group, and a blank space indicates no significant difference. For additional details, review your *NSSE 2010 Benchmark Comparisons* report.

	Class		Con	iparison Gr	oups
		Hilbert College	Edited Mid- east Priv	Carnegie Class	NSSE 2010
Level of Academic Challenge (LAC)					
How challenging is your institution's intellectual	First-Year	51			
and creative work?	Senior	57			
Active and Collaborative Learning (ACL	_)				
Are your students actively involved in their	First-Year	46			
learning, individually and working with others?	Senior	43	_	_	_
Student-Faculty Interaction (SFI)					
Do your students work with faculty members inside	First-Year	41			
and outside the classroom?	Senior	40			
Enriching Educational Experiences (EE	E)				
Do your students take advantage of complementa	First-Year	23	_		
learning opportunities?	Senior	31	_	-	_
Supportive Campus Environment (SCE	()				
Do your students feel the institution is committed to	First-Year	69			
their success?	Senior	72	+	+	+
					IPEDS:19162

For More Information

A comprehensive summary of all results is contained in your institutional report, which we sent in August to Chris Holoman, Academic Affairs. Reports used in this Executive Snapshot included the: NSSE 2010 Mean Comparisons, Frequency Distributions, Benchmark Comparisons, and Respondent Characteristics.

Phone: 812-856-5824

Web: nsse.iub.edu

E-mail: nsse@indiana.edu



National Survey of Student Engagement